SUSQUEHANNA REGIONAL TRANSPORTATION AUTHORITY

Unaudited Financial Statement & Statistical Notes for September 2023

The financial statements enclosed with these notes, are as of September 30, 2023. This is the third month of fiscal year 2024 and the end of the first quarter.

The presented financial statements reflect the adopted fiscal year 2024 budget.

The income statement includes comparative previous fiscal year to date information.

<u>Ridership</u>

- > Year to date comparisons to the prior year are as follows:
 - Fixed Route: Demonstrated a 16% increase in ridership compared to the previous year.
 - Paratransit: Witnessed year to date ridership that was 4% greater than last year. This improvement over last month is the result of Dauphin County cutting their ridership reduction from last year in half, going from a 15% drop to a 7% reduction, while Northumberland, reduced their ridership loss from 15% to 10%. The inability to fill open driver positions continues to be a critical challenge however in those two Divisions and elsewhere in the organization. Almost 58% of Dauphin's approved positions and 31% of Northumberland's are unfilled when you factor in the impact of staff who are off long-term, having filed for leave under the Family Medical Leave Act (FMLA). Please see the Featured Information below for a comparison by Division.
 - Commuter Express: Experienced a 6% decrease from last year's figures. During the first quarter of FY 2024, this service provided 9,068 trips.
 - Microtransit: Had a 45% increase in ridership compared to the same period last year.

<u>Revenue</u>

Year to Date Grant and Contract Income is below budget by \$779 thousand because less subsidy was required than the budget anticipated.

Expenses

- > Year to Date Total Expenses are \$1.4 million lower than budget.
- Unfilled positions decreased by 1 to 72 this month. This is 11% of approved positions. There are however 20 candidates who are in the hiring process. Their final hire date is pending the receipt of their medical card, drug screen result or background check. If these candidates are hired, it will reduce the open positions to 8% of approved positions. For more information, please see the graph and numbers by Division in the SRTA Dashboard.

Reserves

As of September 30, the Authority had 128 days cash on hand. It is the Authority's target to have 180 days cash on hand.

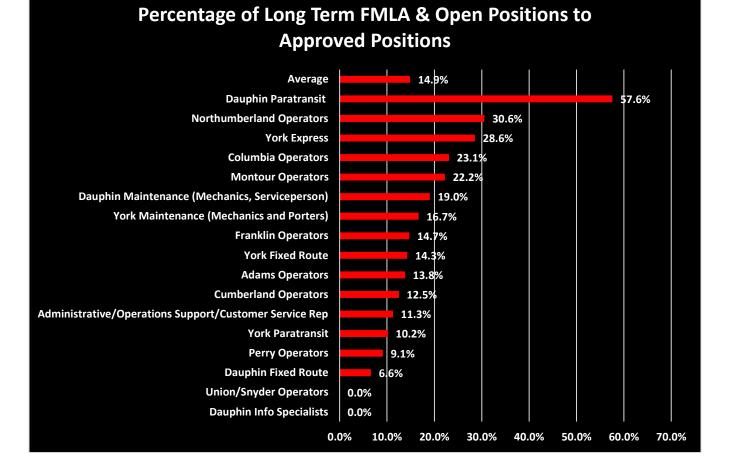
Line of Credit

There are no draws on the organization's lines of credit.

Capital Expenditure (over \$50,000)

- CDH Bus Shelter Project \$239,869
- 19 Paratransit Vehicles \$2,080,231
- Northumberland Roof Replacement \$86,714

Featured Information



Susquehanna Regional Transportation Authority Income Statement

For The Period Ended September 30 , 2023

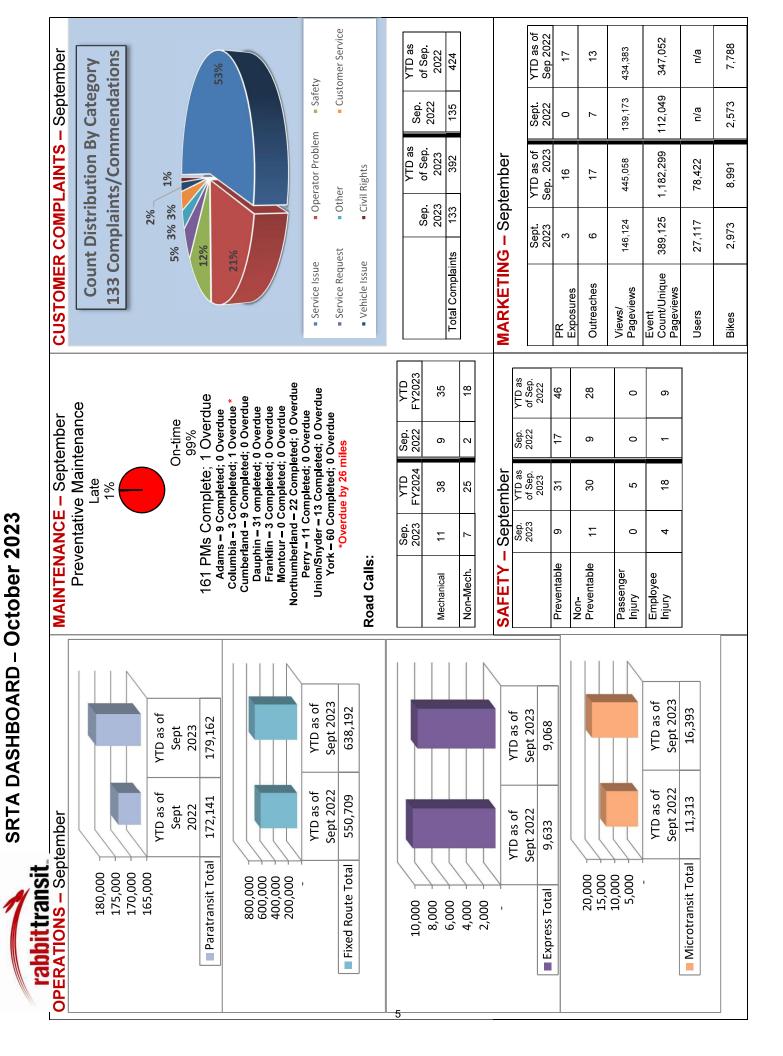
			Period	To Da	ate		Yea	r To	Date	1			
													/ear To Date
			Actual		Current Budget		Actual		Current Budget		Budget Variance	Sept	ember 30, 2022
REVENUE													
	Operating Revenue		1,965,199	\$	2,116,455		5,755,983		6,349,365		(593,382)		6,514,890
	Grant/Contract Inc		2,926,070	\$	3,023,471	-	8,290,943		9,070,413	\$	(779,470)	-	7,518,973
TOTAL REVENUE		\$	4,891,269	\$	5,139,926	\$	14,046,927	\$	15,419,778	\$	(1,372,851)	\$	14,033,863
	Wages	Ś	1,920,845	Ś	2,233,427	Ś	6,185,131	Ś	6,700,281	¢	515,151	Ś	5,868,470
	Benefits	ŝ	1,238,497	ś		ś	3,461,112		4,013,343	ś	552,231	ŝ	3,321,527
	Services	Ś	266,901	Ś	319,309	Ś	688,527		957,927	Ś		Ś	1,019,671
	Fuel	Ś	482,042	Ś	409,573		1,344,035		1,228,719	Ś	(115,316)	Ś	1,425,913
	Tires	\$	35,641	\$	27,453	\$	70,819	\$	82,359	\$	11,540	\$	64,299
	Materials and Supp	\$	122,812	\$	135,466	\$	347,413	\$	406,398	\$	58,985	\$	465,800
	Utilities	\$	87,768	\$	113,299		269,494	\$	339,897	\$	70,403	\$	246,354
	Casualty and Liabil	\$	182,450	\$	127,062	\$	422,204	\$	381,186	\$	(41,018)	\$	362,249
	Purchased Transpo	\$	374,659	\$	360,768	\$	939,937	\$	1,082,304	\$	142,367	\$	952,320
	Miscellaneous Exp	\$	99,896	\$	29,675	\$	149,080	\$	89,025	\$	(60,055)	\$	62,612
	Leases and Rentals	\$	14,977	\$	11,833	\$	35,271	\$	35,499	\$	228	\$	159,987
	Passed Through Ex	\$	64,780	\$	34,280	\$	133,906	\$	102,840	\$	(31,066)	\$	84,661
TOTAL EXPENSES		\$	4,891,269	\$	5,139,926	\$	14,046,928	\$	15,419,778	\$	1,372,851	\$	14,033,863
TOTAL NON OPERATING GRANT INCOME **		\$	306,232	\$	487,652	\$	971,538	\$	1,462,956	\$	491,419	\$	1,320,493
TOTAL NON OPERATING GRANT EXPENSES **		\$	305,300	\$	484,878	\$	955,910	\$	1,454,634	\$	498,723	\$	1,320,493
REE/(EER)		\$	932	\$	2,774	\$	15,627	\$	8,322	\$	(7,305)	\$	(0)
CAPITAL REVENUES AND EXPENSES													
Capital Grant Income/(Re	fund)	\$	2,455,512		-	\$	4,379,161		-	\$	-	\$	786,591
TOTAL CAPITAL REVENUES AND EXPENSES		\$	2,455,512	· ·	-	\$	4,379,161		-	\$	-	\$	786,591
REE/(EER)		\$	2,456,445	\$,	\$	4,394,787		8,322	\$	(4,386,465)		786,591
NET REE/(EER)		\$	2,456,445	\$	2,774	\$	4,394,787	\$	8,322	\$	(4,386,465)	\$	786,591

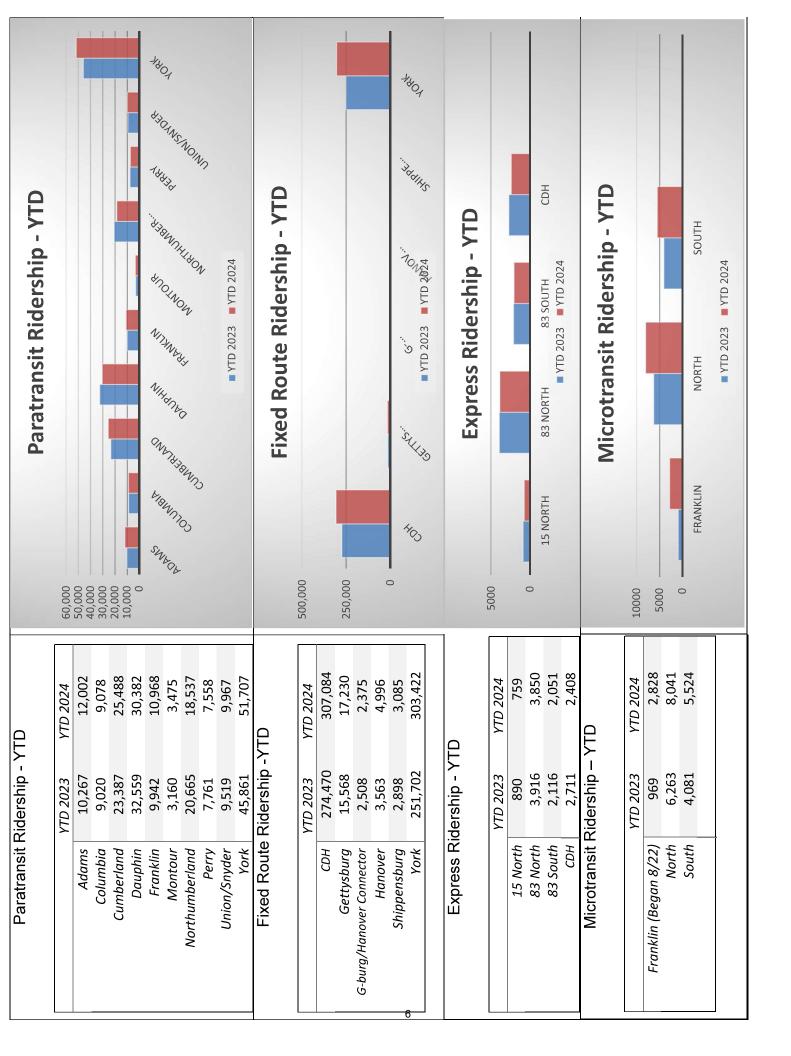
**FindMyRide, UMPC, GMCO, ICB, GHP

Susquehanna Regional Transportation Authority Balance Sheet

As of September 30, 2023

	ASSETS				
CURRENT ASSETS					
	Unrestricted Cash	\$	11,566,552		
	Restricted Cash	\$	109,041		
	Reserved Cash - Capital Projects	\$	-		
	Accounts Receivable	\$	18,743,177.31		
	Materials & Supplies Inventory	\$	458,796		
	Prepaid Expenses	\$	914,625		
	Other Current Assets	\$	-		
TOTAL CURRENT ASSETS				\$	31,792,191
FIXED ASSETS					
	Buildings and Improvements	\$	98,701,990		
	Revenue Equipment	\$	58,845,216		
	Tools and Equipment	\$	3,963,442		
	Accumulated Depreciation	\$	(39,195,304)		
TOTAL FIXED ASSETS (NET)				\$	122,315,344
TOTAL ASSETS				\$	154,107,535
CURRENT LIABILITIES	LIABILITIES AND NE	T ASSETS			
Accounts Payable		\$	6,128,338		
Accrued Leave and Payroll		\$	1,987,726		
Accrued Expenses		\$	1,190,823		
TOTAL CURRENT LIABILITIES		<u> </u>	1,150,025	\$	9,306,887
DEFERRED REVENUE					
Revenue Received in Advance TOTAL DEFERRED REVENUE		\$	33,805,992.42	\$	22 005 002
TOTAL DEFERRED REVENUE				Ş	33,805,992
OTHER LIABILITIES		ć			
Capital Lease Obligation Accrued Sick Pay		\$ \$	-		
Current Notes Payable		\$	-		
Consortium Buses		\$	-		
TOTAL OTHER LIABILITIES		<u>_</u>		\$	-
				Ŧ	
NET ASSETS					
Unrestricted Equity		\$	72,511,474		
Restricted Equity		\$	15,520		
Capital Grants		\$	38,467,662	ć	110 004 000
TOTAL NET ASSETS				\$	110,994,656
TOTAL LIABILITIES AND NET ASSETS				\$	154,107,536





Adr	York Paratransit	Dauphin Paratransit	York Fixed Route	Northumberland Operators	perators Total
	 January February 	🔳 March 🛛 April 🖉 May	■June ■July	 August September 	
October 2023		EMLA/LOA Approved	ved Positions	Current employees	Number approved openings
Adams Operators		2	29	27	2
Administrative/Operations Support/Customer Service Rep	pport/Customer Service Rep	2	151	136	15
Columbia Operators		1	13	11	2
Cumberland Operators		1	32	29	ĸ
Dauphin Fixed Route		4	91	89	2
ر Dauphin Info Specialists		0	2	2	0
Dauphin Maintenance (Mechanics,	inics, Serviceperson)	0	21	17	4
Dauphin Paratransit		1	33	15	18
Franklin Operators		1	34	30	4
Montour Operators		1	6	8	1
Northumberland Operators		4	36	29	7
Perry Operators		1	22	21	1
Union/Snyder Operators		0	32	32	0
York Express		1	7	9	1
York Fixed Route		ß	63	57	9
York Maintenance (Mechanics	s and Porters)	1	18	16	2
York Paratransit		2	59	55	4
Total - October 2023		25	652	580	72

Top 5 Divisions- Open Positions