# SUSQUEHANNA REGIONAL TRANSPORTATION AUTHORITY

# Financial Statement & Statistical Notes for November 2022

- The financial statements enclosed with these notes, are as of November 30, 2022. This is the fifth month of fiscal year 2023.
- > The presented financial statements reflect the adopted fiscal year 2023 budget.
- > The income statement includes the comparative previous fiscal year to date information.

# Ridership

- Year to date comparisons to the prior year and to pre-covid levels are as follows:
  - Fixed Route ran 14% above last year and 61% of pre-covid ridership. Up from 59% last month.
  - Paratransit was 13% above the previous year and 78% of pre-covid ridership levels.
  - Commuter Express was 20% above last year (YTD) but only 34% of pre-covid levels
  - During July through November, Microtransit's, ridership was 290% above the same time last year.

# Revenue

➤ Year to Date Grant and Contract Income is below budget by \$2.4 million because less subsidy was required than the budget anticipated. A year to date reclassification to better present Inter City Bus revenue as Non-Operating Grant Income was made during the month of November. This moved \$1.94 million out of Operating Revenue into Non-Operating Grant Income.

### **Expenses**

- Year to Date Total Expenses are \$3.1 million or 12% lower than budget.
- > This favorable budget variance continues to be primarily the result of unfilled positions resulting in lower than budgeted wages and benefits. Please see the Graph of Open Positions by Division in the Dashboard.

# **Reserves**

As of November 30, SRTA had 118 days of cash on hand. The purchase of property next to the Harrisburg facility (Goodwill Property) in anticipation of future facility construction reduced the Authority's cash by approximately \$4.9M at month end. State Reimbursement of this advance is anticipated in January.

# **Line of Credit**

There are no draws on the organization's lines of credit.

# **Capital Expenditures**

- Capital expenditures over \$50,000 for the month included:
  - Goodwill Property Purchase

\$4,865,746

Park and Ride Security Systems (Shrewsbury & Emigsville) \$80,783

# **Featured Information**

Ten percent (10%) of all approved positions were unfilled as of December 19. The graph and data depicting this information is now included on the Dashboard since it will be shared each month going forward.

# Susquehanna Regional Transportation Authority Income Statement

For The Period Ended November 30, 2022

		Period To Date		Year To Date		]						
			Actual		Current Budget		Actual		Current Budget		Budget Variance	ar To Date nber 30, 2021
REVENUE	,					_				•	-	
	Operating Revenue	\$	2,163,383	\$	1,867,942	\$	8,635,713	\$	9,339,710	\$	(703,997)	\$ 8,841,744
	Grant/Contract Inc	\$	2,541,068	\$	3,225,545	\$	13,731,158	\$	16,127,725	\$	(2,396,567)	\$ 10,907,368
TOTAL REVENUE	•	\$	4,704,451	\$	5,093,487	\$	22,366,871	\$	25,467,435	\$	(3,100,564)	\$ 19,749,112
				_		_						
	Wages Benefits	\$	2,254,290		2,295,704		9,888,821		11,478,520		1,589,699	8,914,346
	Services	\$	1,160,340 241,773	\$ \$	1,309,344 284,311		5,517,099	\$	6,546,720 1,421,555	\$	1,029,621 255,956	5,171,355 1,144,189
	Fuel	ç	171,763	\$	408,803		1,165,599 1,981,071		2,044,015	\$		\$ 1,591,521
	Tires	¢	38,019	\$	25,025			Ś	125,125	Ś	2,560	104,518
	Materials and Supr	Ś	120,251		143,186		663,049	Ś	715,930		52,881	678,055
	Utilities	Ś	83,974	\$	100,654		358,163		503,270		145,107	389,958
	Casualty and Liabili	\$	119,352	\$	89,568		588,744		447,840	\$	(140,904)	474,475
	Purchased Transpo	\$	434,195	\$	350,677	\$	1,624,986	\$	1,753,385	\$	128,399	\$ 1,327,588
	Miscellaneous Expe	\$	32,731	\$	30,815	\$	120,313	\$	154,075	\$	33,762	\$ 119,644
	Leases and Rentals	\$	11,177	\$	20,833	\$	182,974	\$	104,165	\$	(78,809)	\$ 26,122
	Passed Through Ex	\$	36,585	\$	34,567	\$	153,487	\$	172,835	\$	19,348	\$ 132,603
TOTAL EXPENSES		\$	4,704,451	\$	5,093,487	\$	22,366,872	\$	25,467,435	\$	3,100,563	\$ 20,074,374
TOTAL NON OPERATING GRANT INCOME **		\$	371,392	\$	208,333	\$	2,499,214	\$	1,041,667	\$	(1,457,547)	\$ 311,414
TOTAL NON OPERATING GRANT EXPENSES **		\$	444,531	\$	208,333	\$	2,499,214	\$	1,041,667	\$	(1,457,547)	\$ 311,414
REE/(EER)		\$	(73,139)	\$	-	\$	(0)	\$	-	\$	(0)	\$ (325,262)
CAPITAL REVENUES AND EXPENSES												
Capital Grant Income/(Re	efund)	\$	5,022,645	_	-	\$	5,887,638		-			\$ 2,169,655
TOTAL CAPITAL REVENUES AND EXPENSES		\$	5,022,645	\$	-	\$	5,887,638	\$	-			\$ 2,169,655
REE/(EER)		\$	4,949,506	\$	-	\$	5,887,637	_	-			\$ 1,844,393
NET REE/(EER)		\$	4,949,506	\$	-	\$	5,887,637	\$	-			\$ 1,844,393

<sup>\*\*</sup>FindMyRide, UMPC, GMCO, ICB, GHP

# Susquehanna Regional Transportation Authority Balance Sheet

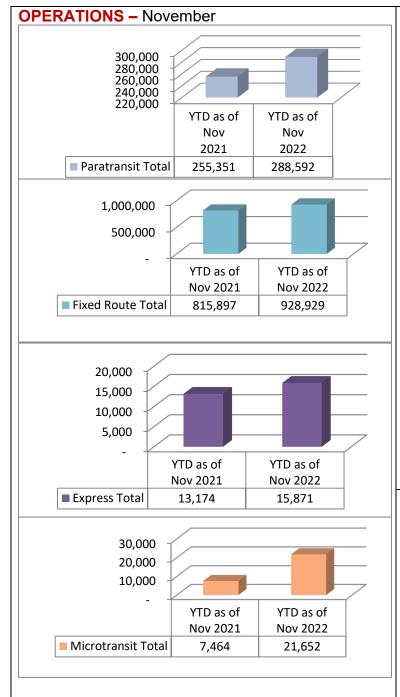
### As of November 30, 2022

#### ASSETS

Capital Grants TOTAL NET ASSETS		\$	37,568,200	\$	82,808,887
Capital Grants		\$	37,568,200		
nestrocca Equity					
Restricted Equity		\$	15,520		
Unrestricted Equity		\$	45,225,167		
NET ASSETS					
TOTAL OTHER LIABILITIES				\$	200,564
Consortium Buses		\$	-		
Current Notes Payable		\$	-		
Accrued Sick Pay		\$	200,564		
Capital Lease Obligation		\$	-		
OTHER LIABILITIES					
TOTAL DEFERRED REVENUE				\$	37,183,683
Revenue Received in Advance		\$	37,183,683		
DEFERRED REVENUE					
				¥	3,1.1,110
Accrued Expenses TOTAL CURRENT LIABILITIES		\$	1,232,268	\$	5,141,118
Accrued Leave and Payroll		\$	2,215,178		
Accounts Payable		\$	1,693,672		
CURRENT LIABILITIES					
	LIABILITIES AND NE	T ASSETS			
TOTAL ASSETS				\$	125,334,251
TOTAL OTHER ASSETS				\$	75,915
	Pension Asset	\$	75,915		
OTHER ASSETS					
TOTAL FIXED ASSETS (NET)				ş	05,540,901
TOTAL EIVED ASSETS (NET)	Accumulated Depreciation	\$	(71,968,743)	s	85,340,901
	Tools and Equipment	\$	7,788,199		
	Revenue Equipment	\$	89,245,952		
	Buildings and Improvements	\$	60,275,493		
FIXED ASSETS					
TOTAL CURRENT ASSETS				\$	39,917,436
	Other Current Assets	\$	-		
	Prepaid Expenses	\$	552,705		
	Materials & Supplies Inventory	\$	828,427		
	Reserved Cash - Capital Projects Accounts Receivable	\$ \$	27,858,076		
	Restricted Cash	\$	100,743		
	Unrestricted Cash	Ś	10.577.485		
CURRENT ASSETS	Unrestricted Cash	\$	10,577,485		



# **SRTA DASHBOARD - December 2022**



# MAINTENANCE – November Preventative Maintenance Late



160 PMs Complete; 3 Overdue
CDH -30 Completed; 0 Overdue
York -62 Completed; 1 Overdue
Adams - 11 Completed; 0 Overdue
Cumberland -9 Completed; 0 Overdue
Northumberland - 14 Completed; 1 Overdue
Franklin - 11 Completed; 0 Overdue
Columbia - 7 Completed; 0 Overdue
Montour - 3 Completed; 0 Overdue
Union/Snyder - 6 Completed; 1 Overdue
Perry - 7 Completed; 0 Overdue

98%

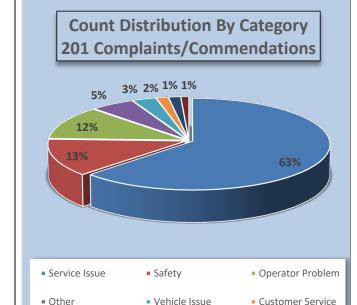
# **Road Calls:**

	Nov	YTD	Nov	YTD
	2022	FY2023	2021	FY2022
Mechanical #	11	62	17	64
Non-Mech.	12	44	5	85

# **SAFETY** - November

	Nov 2022	YTD as of Nov 2022	Nov 2021	YTD as of Nov 2021
Preventable	20	80	10	62
Non- Preventable	8	47	10	31
Passenger Injury	0	1	2	8
Employee Injury	2	15	3	14

# CUSTOMER COMPLAINTS – November



	Nov 2022	YTD as of Nov 2022	Nov 2021	YTD as of Nov 2021
Total Complaints#	201	820	111	526

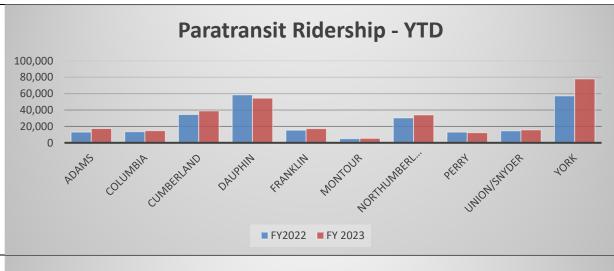
Service Request

# **MARKETING** - November

Civil Rights

	Nov 2022	YTD as of Nov 2022	Nov 2021	YTD as of Nov 2021
PR Exposures#	5	22	3	32
Outreaches#	1	16	6	28
Pageviews#	119,685	686,864	53,666	290,001
Unique Pageviews#	97,352	551,879	42,673	228,327
Bikes	2,222	12,579	1,862	10,624

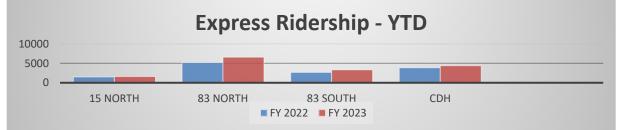
#### Paratransit Ridership - YTD YTD 2022 YTD 2023 13,018 17,415 Adams Columbia 13,571 14,843 34,466 38,927 Cumberland 58,538 54,465 Dauphin 17,379 Franklin 15,409 5,042 5,451 Montour 34,002 Northumberland 30,434 12,375 13,021 Perry 15,812 Union/Snyder 14,611 77,923 York 57,241 Fixed Route Ridership -YTD YTD 2022 YTD 2023 432,307 472,312 CDH Gettysburg 22,087 24,365 G-burg/Hanover Connector 2,021 3,837 6,031 8,495 Hanover York 350,987 422,384 Express Ridership - YTD



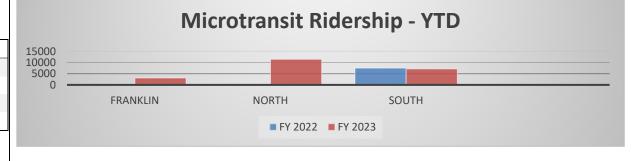


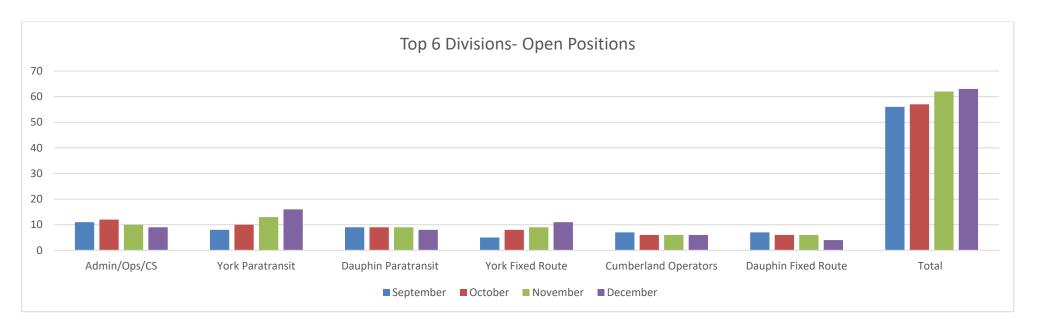
	YTD 2022	YTD 2023
15 North	1,491	1,593
83 North	5,174	6,577
83 South	2,654	3,322
CDH	3,855	4,379

Microtransit Ridership - YTD



	YTD 2022	YTD 2023
Franklin (Began 8/22)	-	3,060
North (Began 1/22)	-	11,438
South	7,464	7,154





		<u>Current</u>	Number approved
December	<b>Approved Postions</b>	<u>employees</u>	<u>openings</u>
Adams Operators	25	24	1
Administrative/Operations Support/Customer Service Rep	146	137	9
Columbia Operators	12	12	0
Cumberland Operators	31	25	6
Dauphin Fixed Route	88	84	4
Dauphin Info Specialists	2	2	0
Dauphin Maintenance (Mechanics, Serviceman)	23	20	3
Dauphin Paratransit	24	16	8
Franklin Operators	27	26	1
Montour Operators	7	7	0
Northumberland Operators	34	33	1
Perry Operators	19	17	2
Union/Snyder Operators	32	31	1
York Express	7	7	0
York Fixed Route	63	52	11
York Maintenance (Mechanics and Porters)	17	17	0
York Paratransit	63	47	16
Total December	620	557	63
		-	